

END OF TERRACE WAREHOUSE / INDUSTRIAL UNIT TOTAL GIA 181.98 SQ M (1,959 SQ FT




# **TO LET**


Unit K42, Glenmore Business Park Portfield, Chichester, West Sussex. PO19 7BJ

# **Key Features**

F

- Attractive estate built in late 2010's
- Adjoining the A27
- Ground floor warehouse with 50% mezzanine
- Three phase electricity supply
- Mains gas supply
- Floor loading capacity 15 kN/m
- One loading bay and two car parking spaces
- To let on new FRI lease
- Up & over roller shutter door (3m x 3m)







#### Location & Situation

The Cathedral City of Chichester is conveniently located along the A27 south coast trunk road, and lies approximately 15 miles to the east of Portsmouth and 30 miles west of Brighton.

Glenmore Business Park adjoins the A27, offering quick access both East & West towards the M27 & A23/M23.

The nearby Portfield retail park, Portfield Trade Centre & Chichester Trade Centre are host to a wide variety of national retail and trade operators.



-

### Description & Accommodation

Unit K42 forms an end of terrace industrial / warehouse property of steel and breeze block construction, constructed in the mid 2010's. Internally the unit is arranged over ground and mezzanine first floor benefiting from a disabled w/c, three phase electric and mains gas supply. The property can be accessed either by pedestrian or up & over roller shutter door (3m x 3m)

We have measured and calculate the accommodation to have the following approximate Gross Internal Area (GIA):

Area	Sq ft	Sq m
Ground Floor	1,306 sq ft	12.31 sq m
First Floor	649 sq ft	60.29 sq m
Total	1,955 sq ft	181.60 sq m







#### **Rateable Value**

Rateable Value (2023): £17,000.

Occupiers should make their own enquiries in respect of their rates liability and rates payable.


### EPC

We understand the property to have an EPC rating of B- 45.

# Planning

We understand that the premises benefit from B1(c) / B2 / B8 uses within the Use Classes Order 1987 (as amended).

No motor trade or leisure uses permitted.







#### Terms

The property is available to let by way of a new full repairing and insuring lease for a term to be agreed at a commencing rental of  $\pm 22,000$  per annum exclusive.

A service charge will be payable, which contributes towards estate management & maintenance. This is currently passing at approx £900pax.

The building insurance is currently passing at approx. £1200pax

# Legal Fees

Each party to bear their own legal costs incurred.

#### VAT

The property is registered for VAT, therefore payable on all sums.



## **Further Information**

Please contact the sole agents Flude Property Consultants:

Brandon White b.white@flude.com 01243 929141

Flude Property Consultants for themselves and for the vendors or lessors of this property whose agents they are give notice that: i) these particulars are set out in good faith and are believed to be correct but their accuracy cannot be guaranteed and they do not form any part of any contract; ii) no person in the employment of Flude Property Consultants has any authority to make or give any representation or warranty whatsoever in relation to this property.

February 2025

